















The California Almond Industry

At Your Fingertips

Almond Board of California (ABC) promotes almonds through its research-based approach to all aspects of farming, production and marketing on behalf of California Almond growers and handlers. The Almond Almanac is ABC's annual report, which outlines the programs and projects that power the industry toward meeting its vision, and it provides a comprehensive analysis of the production and marketing of California Almonds.

The Almond Almanac is prepared by ABC on a crop-year basis, spanning August 1 through July 31, and includes comprehensive historical information about almond production, acreage and varieties, as well as shipment and market information. The statistical content is compiled using various handler forms required by the industry's Federal Marketing Order. Additional data, including crop estimates and farm price, are supplied by the USDA National Agricultural Statistics Service, Pacific Region Field Office (NASS/PRO).

2013 **TABLE OF CONTENTS**

- 28 Nutrition Research

- 38 Market Access
- 39 Industry Relations

2013 **Board of Directors**

VISION:

To bring great taste, health and vitality to people around the world through the enjoyment of California Almonds.

MISSION:

To make California Almonds essential to customers and consumers worldwide through innovative research, market development and industry support.



Bill Harp



Vice Chair



Mike Mason

Dave Phippen



Dexter Long



Bill Brush



Dinesh Baiai



John Thoming

Introduction from CEO + Board Chair

Dear Almond Community Members and Allied Stakeholders,

2013 represented a bit of a break from our recent history. Over the past few years we have become used to ever-increasing crops and shipments, and this year struck a bit of a different tone.

When the final numbers were tallied, the 2012/13 crop came up short by more than 200 million pounds and, as a result, shipments decreased slightly from record levels. The rapidly emerging Chinese and Middle Eastern markets took a hit due to new regulations and civil strife, and the all-important Western European market declined by 1%. The U.S. market, however, continued its rapid growth, advancing by more than 7%, and other markets such as Mexico, Russia, Australia, Chile, Indonesia and Brazil expanded at historic rates.

Once again, the diversity of our markets provided stability. And that stability, along with increased pricing throughout the year, produced the most robust grower returns per acre ever achieved by the industry. Stability and financial strength result in growth, and with fair returns on industry assets, almond growers and handlers are poised to provide the world with ever-increasing amounts of what is arguably the best food on the planet—California Almonds.

Tied to the very optimistic outlook for the almond community are the significant agricultural hurdles that need to be surmounted for all to be well. The mind-bogglingly complex ground and surface water challenges facing the state are front and center as we enter another crop year with reservoirs and aguifers being overly taxed. Add to that the high cost and uncertainties of pollination services for almond growers, and it's more than evident that we have significant challenges in need of solutions. But that's what almond industry stakeholders have always done—solve problems. There's no course correction needed in the proactive attitude we take to problem solving, other than, perhaps, a greater sense of urgency.

The ABC Board of Directors and staff look forward to working with the entire almond community throughout the year in finding remedies to ensure its growth and prosperity. Please avail yourselves of the abundant Almond Board resources to further the success of your business and the well-being of us all.

Bill Harp, Chair

Richard Wavcott, President and CEO





Strategic Priorities of Almond Board of California

Invest in programs and research that make almonds a Crop of Choice for California

- Promote sustainability of almond supply
- Enhance the industry-wide food safety system
- Identify and support basic and applied research to enhance production efficiency


Invest in programs and research that build market demand for almonds, making them the Nut of Choice

- Continue to expand the understanding of the health benefits and quality of almonds in support of market development strategies
- Implement programs to develop new markets and maintain existing ones
- Implement actions that mitigate trade barriers
- Improve market development resource allocation mechanisms and processes

Build an ABC organization that optimizes its effectiveness in establishing and executing goals

- Ensure that ABC representatives understand and adhere to fiduciary responsibility standards
- Implement Board of Director development initiatives, such as succession planning, formal orientation, board performance assessments and skills development and acquisition
- Optimize staff and committee structures and processes
- Articulate needs related to advocacy and seek out possible alternatives for meeting these needs



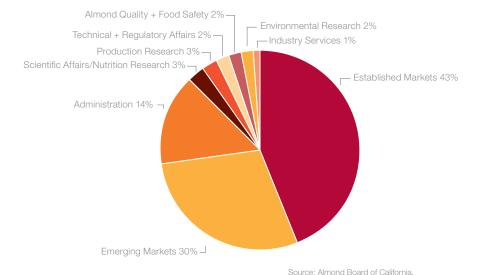


Almond Board of California Programs + Budget

Key programs for ABC contribute to meeting our vision and mission. These areas include a comprehensive global marketing program in established, emerging and exploratory markets; nutrition, production, environmental and technical research; a sustainability program; industry communications outreach; and more.

ABC programs are funded by a grower assessment placed on each pound of almonds produced. Each year, the ABC Board of Directors, made up of both growers and almond handlers, approves the allocation given to each program area. ABC staff is responsible for implementing the programs detailed on the following pages.

Program Budget Allocation fiscal year 2012/13



Source: Almond Board of California.

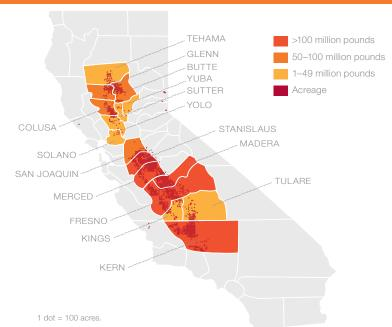


California Almond Industry Overview

California's Central Valley has ideal conditions for growing almonds with its mild climate, rich soil and abundant sunshine. California Almonds make up about 80% of the global and virtually 100% of the domestic supply. According to the 2007 USDA Ag Census, there are around 6,500 California Almond farms. Of those, 72% are family owned and 51% are less than 50 acres.

During the 2012/13 crop year California Almonds produced the second largest crop on record at 1.88 billion pounds of almonds on 790,000 bearing acres. In the same year, 106 handlers shipped 1.87 billion pounds of almonds, a 1.7% decrease from the prior year.

Almond Production by County 2012/13



Distribution of Crop by Handler Size 2012/13

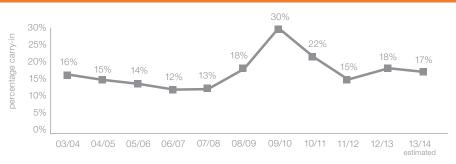
106 Handlers	Number of Handlers	Percentage of Crop Handled
<1M pounds	24	<1%
1-24M pounds	58	23%
25-49M pounds	15	28%
50-74M pounds	5	17%
>75M pounds	4	33%

Historical Shipments

Crop year 2012/13 production was the second largest crop on record at 1.88 billion pounds. The 2013/14 crop is forecasted at 1.85 billion pounds and is based on an estimated 810,000 bearing acres.

California Almond shipments decreased 1.7% in 2012/13 to 1.87 billion pounds. The U.S. remains the single largest market, up 8% to a new record of 588 million pounds and accounting for 32% of total shipments. For the fourth year, California shipped more than 1 billion pounds to export destinations, making FY 2012/13 the second largest export year with 1.28 billion pounds shipped.

Carry-In as a Percentage of Prior Year Shipments crop years 2003/04–2013/14



Source: Almond Board of California.

Historical Crop Size + Shipments vs. Farm Price crop years 2003/04–2012/13



Sources: Almond Board of California, USDA, NASS/PRO.

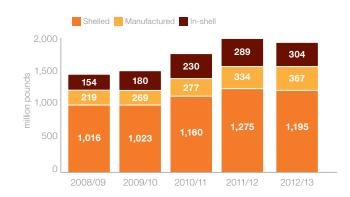
Position Report of California Almonds million pounds

Crop Year	Redetermined Marketable	Carry-in	Reserve	Total Salable Supply	Domestic Shipments	Export Shipments	Total Shipments	Salable Carryover
1994/95	713.3	102.6	0.0	815.9	160.6	448.1	608.7	204.8
1995/96	352.3	204.8	N/A	557.1	132.8	335.1	467.9	92.8
1996/97	489.3	92.8	N/A	582.1	137.5	395.8	533.3	48.3
1997/98	736.8	48.3	N/A	785.1	159.6	452.4	612.1	172.0
1998/99	492.4	172.0	N/A	664.4	167.0	405.5	572.5	91.8
1999/00	795.5	91.8	0.0	887.3	209.6	503.0	712.6	174.7
2000/01	672.4	174.7	0.0	847.1	211.2	528.7	739.8	107.3
2001/02	794.8	107.3	N/A	902.1	239.3	581.8	821.1	80.9
2002/03	1,063.5	80.9	N/A	1,144.4	291.7	690.6	982.4	162.0
2003/04	1,011.1	162.0	N/A	1,173.1	312.2	712.1	1,024.3	148.9
2004/05	972.8	148.9	N/A	1,121.7	331.6	652.5	984.1	137.7
2005/06	888.7	137.7	N/A	1,026.4	303.9	610.4	914.2	112.2
2006/07	1,087.8	112.2	N/A	1,200.0	368.3	697.8	1,066.1	133.9
2007/08	1,358.3	133.9	N/A	1,492.2	394.8	866.4	1,261.2	231.2
2008/09	1,571.9	231.2	N/A	1,803.1	411.0	978.4	1,389.4	413.7
2009/10	1,379.0	413.7	N/A	1,792.7	449.5	1,022.0	1,471.5	321.3
2010/11	1,600.3	321.3	N/A	1,921.6	489.7	1,177.9	1,667.6	254.0
2011/12	1,979.9	254.0	N/A	2,233.9	546.7	1,351.9	1,898.6	335.2
2012/13	1,848.4	335.2	N/A	2,183.6	588.4	1,278.0	1,866.5	317.2
2013/14*	1,794.5	317.2	N/A	2,111.7	536.5	1,313.5	1,850.0	261.7

Source: Almond Board of California. Note: Totals may not add precisely due to rounding.*2013/14 is estimated.

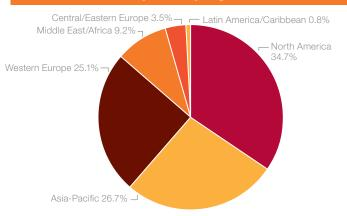
Destination Overview of California Almonds

Global Shipments by Product Type crop years 2008/09–2012/13



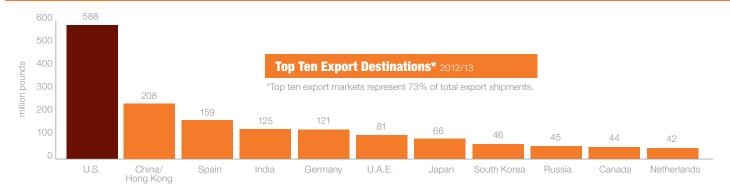
Source: Almond Board of California, July 2013 Position Report.

California Almond Shipments by Region 2012/13



Source: Almond Board of California, July 2013 Position Report.

Top World Destinations 2012/13



Source: Almond Board of California, July 2013 Position Report.

World Destinations million pounds

World Region	Destination	2012/13	2011/12	2010/11	2009/10	2008/09
AMERICAS			<u> </u>			
North America	United States (Domestic)	588.40	546.71	489.68	449.50	410.99
	Canada	44.22	47.79	45.04	39.42	40.60
	Mexico	14.53	10.55	11.24	7.82	6.50
	Total North America (Export)	58.74	58.34	56.29	47.25	47.10
Latin America/Caribbean	Argentina	0.74	0.25	0.80	0.50	0.02
	Brazil	1.89	0.53	0.72	0.60	0.54
	Chile	7.74	7.86	6.12	6.96	3.06
	Colombia	1.50	0.45	0.63	0.38	0.26
	Peru	0.99	0.73	0.52	0.40	0.14
	Total Latin America/Caribbean	14.44	11.06	10.36	10.07	5.14
	TOTAL AMERICAS	73.18	69.40	66.65	57.32	52.24
ASIA-PACIFIC						
Northeast Asia	China/Hong Kong	208.18	236.19	167.55	133.04	99.70
	Japan	65.96	61.87	55.82	52.93	48.99
	South Korea	45.99	44.84	32.07	25.69	21.21
	Taiwan	10.90	11.77	10.49	7.06	6.05
	Total Northeast Asia	331.03	354.66	265.93	218.72	175.96
Southeast Asia	Indonesia	2.33	1.72	1.40	1.38	1.37
	Malaysia	4.95	5.69	5.27	4.18	2.62
	Singapore	2.24	1.99	3.33	2.06	2.06
	Thailand	3.80	3.34	4.08	3.90	2.11
	Vietnam	15.44	17.53	2.91	4.27	0.91
	Total Southeast Asia	28.99	30.53	17.10	15.97	9.22
South/Central Asia	India	125.09	118.97	106.03	83.93	86.85
	Kazakhstan	0.70	0.35			
	Pakistan	4.06	5.67	6.43	4.86	4.29
	Total South/Central Asia	130.12	125.10	113.35	89.02	91.67
Australasia/Oceania	Australia	5.81	4.14	2.13	2.47	2.23
	New Zealand	3.19	2.44	1.73	2.24	1.37
	Total Australasia/Oceania	9.01	6.58	3.86	4.71	3.61
	TOTAL ASIA-PACIFIC	449.14	516.88	400.24	328.43	280.45
EUROPE						
Western Europe	Belgium	19.21	22.86	17.78	17.37	14.29
	Denmark	9.44	9.21	9.47	7.28	7.88
	Finland	1.04	1.33	1.45	2.82	1.29
	France	24.18	28.31	30.32	30.12	30.83
	Germany	121.03	116.52	113.16	109.04	105.69
	Greece	7.87	8.90	8.71	12.01	15.56
	Italy	37.22	45.27	43.07	34.64	37.33
	Netherlands	41.90	38.80	41.09	35.70	32.26
	Norway	4.73	5.68	4.20	4.76	4.59
	Portugal	1.73	1.85	2.94	2.51	1.48
ource: Almond Board of Cal						

Source: Almond Board of California.

Notes: Totals may not add precisely due to rounding. Destinations that shipped more than 500,000 pounds are listed.



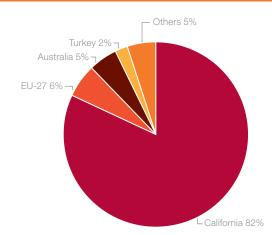


World Destinations (continued)

World Region	Destination				2009/10	2008
UROPE continued						
Western Europe	Spain	158.52	156.99	158.34	143.36	158.6
	Sweden	7.94	8.44	7.47	6.35	7.1
	Switzerland	6.64	5.99	5.85	5.66	4.6
	United Kingdom	26.41	24.51	25.58	25.66	26.2
	Total Western Europe	468.34	475.42	470.33	438.23	448.
Central/Eastern Europe	Bulgaria	1.96	2.63	1.17	0.67	1.1
	Croatia	1.57	1.99	1.90	2.69	1.1
	Czech Republic	3.50	3.73	4.25	4.78	3.6
	Latvia	2.19	1.88	0.88	1.20	2.9
	Lithuania	2.85	1.75	1.80	1.54	1.3
	Poland	2.14	2.95	2.65	1.51	1.5
	Russia Serbia	45.28	38.57	33.55	22.69	19.7
		0.51 3.32	0.60	0.66	0.31	1.:
	Ukraine		2.16	1.80	1.09	
	Total Central/Eastern Europe	65.63	59.80	51.87	39.90	35.
	TOTAL EUROPE	533.97	535.22	522.20	478.13	483.
IIDDLE EAST/AFRICA						
Middle East	Bahrain	0.57	1.19	0.84	0.74	0.
	Cyprus	1.38	1.30	1.14	1.42	1.
	Israel	2.38	4.63	6.14	6.57	7.
	Jordan	6.62	8.60	10.05	8.80	9.
	Kuwait	3.31	3.02	2.76	2.37	2.
	Lebanon	4.55	6.85	8.39	5.59	7.
	Saudi Arabia	9.81	19.63	10.84	7.52	6.
	Turkey	39.21	59.30	38.09	36.60	28.
	United Arab Emirates	81.40	93.92	82.58	67.20	68.
	Total Middle East	149.64	199.59	161.67	137.27	132.
North Africa	Algeria	11.61	11.97	11.25	6.88	14.
	Egypt	4.61	9.41	7.12	8,62	10.
	Libya	0.79	1.18	1.04	0.13	1.
	Total North Africa	17.59	25.57	23.01	17.81	27.
Sub-Saharan Africa	South Africa	4.13	4.76	3.80	2.79	2.
	Total Sub-Saharan Africa	4.53	5.25	4.13	3.00	2.
	TOTAL MIDDLE EAST/AFRICA	171.76	230.41	188.81	158.08	162.
	TOTAL EXPORT SHIPMENTS	1,278.05	1,351.91	1,177.89	1,021.96	978.
	TOTAL USA SHIPMENTS	588.40	546.71	489.68	449.50	410.
	TOTAL GLOBAL SHIPMENTS	1.866.45	1.898.62	1.667.57	1.471.46	1.389.
	TOTAL GLODAL OTHER WEIGHTS	.,000.70	1,000.02	1,007.07	9771170	1,000.

Source: Almond Board of California. Notes: Totals may not add precisely due to rounding. Destinations that shipped more than 500,000 pounds are listed.

Percentage World Almond Production 2012/13



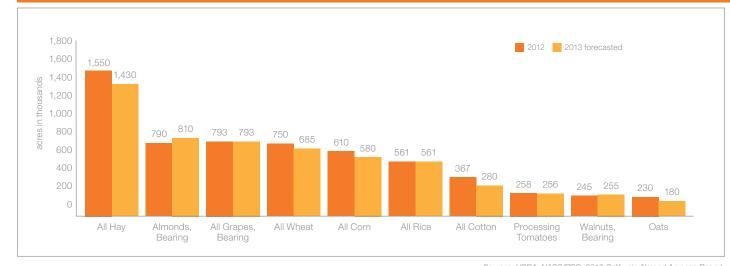
Sources: Almond Board of California and INC (International Nut and Dried Fruit Council), The Cracker 2013.

Forecasted World Almond Production 2013/14 (in millions of lbs.)

Country	Beginning Stock	Crop	Total Supply	Ending Stock
USA	317.2	1,850.0	2,167.2	261.7
Australia	2.2	152.1	154.3	0.0
Spain	4.4	70.5	75.0	2.2
Turkey	0.0	33.1	33.1	0.0
Iran	0.0	33.1	33.1	0.0
Tunisia	3.5	28.7	32.2	1.1
Greece	2.2	11.0	13.2	0.0
Chile	0.0	22.0	22.0	0.0
Morocco	1.1	13.2	14.3	0.0
Italy	1.1	11.0	12.1	0.0
Others	0.0	66.1	66.1	0.0
World Total	331.7	2,290.9	2,622.6	265.0

Sources: Almond Board of California and INC, The Cracker 2013.

California Top Ten Acreage by Crop total planted or bearing, crop year 2012/13



Sources: USDA, NASS/PRO. 2012 California Almond Acreage Report.

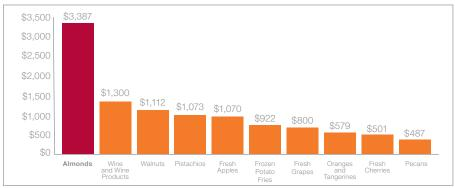






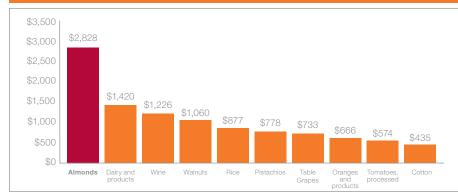
Top Ten Exports by Value

Top Ten U.S. Specialty Crop Exports by Value 2012* (in millions)



Source: Bureau of the Census, U.S. Department of Commerce, Foreign Trade Statistics.

Top Ten California Agricultural Exports by Value 2011* (in millions)



Source: University of California, Agricultural Issues Center.







California Almond Production by County million pounds

			Souther	n Californ	ia Valley	Southern California Valley Counties						Northern California Valley Counties				
Crop Year	Kern	Fresno	Stanislaus	Merced	Madera	San Joaquin	Tulare	Kings	Colusa	Glenn	Butte	Yolo	Tehama	Sutter	All Others	Total
2003/04	205.9	176.9	169.3	129.3	94.5	55.3	18.5	12.3	55.0	42.3	50.0	6.6	8.0	5.7	4.1	1,033.6
2004/05	215.8	173.5	163.9	127.6	93.4	51.0	20.4	13.0	38.0	37.2	45.0	4.7	6.9	4.6	2.9	997.9
2005/06	210.1	160.1	132.2	102.1	82.4	41.8	15.9	12.0	40.3	42.6	50.4	5.6	8.4	4.6	2.7	911.4
2006/07	247.8	232.7	163.6	124.6	100.1	55.6	21.5	17.7	50.8	38.4	41.8	6.3	7.7	4.9	3.8	1,117.3
2007/08	271.0	253.8	223.3	172.9	125.3	75.2	26.7	17.9	66.2	51.8	66.7	10.0	11.4	5.6	5.1	1,383.6
2008/09	354.3	322.2	240.6	187.3	142.7	82.1	36.2	23.4	86.0	48.6	56.9	10.4	9.7	5.3	5.2	1,611.0
2009/10	317.9	281.9	198.8	156.7	112.3	70.7	32.6	20.6	75.7	52.7	49.2	12.4	10.9	5.2	4.9	1,402.6
2010/11	403.5	344.2	202.5	164.2	149.7	68.0	42.4	29.9	83.0	55.8	47.1	13.6	11.7	4.9	6.0	1,626.6
2011/12	472.6	443.0	269.7	216.7	206.1	87.9	44.5	39.0	85.5	59.7	49.0	17.9	11.9	6.9	6.6	2,017.1
2012/13	393.4	413.6	261.8	201.4	203.5	91.5	49.1	30.7	85.1	57.9	50.9	18.1	12.5	7.0	7.5	1,884.1

Source: USDA Form FV193, Report of Inedible Content of Almond Receipts.

^{*}Calendar year January through December 2012.

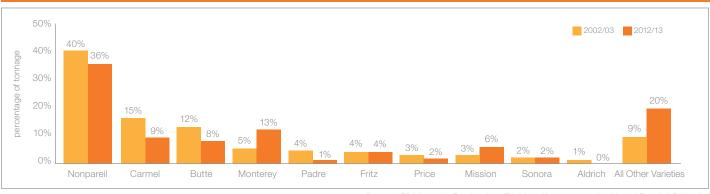
^{*}Calendar year January through December 2011.

California Almond Receipts by County + Variety crop year 2012/13

Counties	% Crop	Nonpareil Lbs.	Monterey Lbs.	Butte/Padre Lbs.	Carmel Lbs.	Butte Lbs.	Fritz Lbs.	All Others Lbs.	All Varieties Lbs.
COAST COUNTIES									
Los Angeles	0.00%	70,406	0	0	0	0	0	0	70,406
San Luis Obispo	0.01%	140,993	0	0	0	0	0	6,590	147,583
COAST TOTALS	0.01%	211,399	0	0	0	0	0	6,590	217,989
NORTH VALLEY									
Butte	2.70%	20,386,133	1,170,977	2,169,769	5,465,264	4,100,750	363,776	17,259,325	50,915,994
Colusa	4.52%	33,966,277	6,463,806	1,015,723	10,415,236	12,404,487	5,601,404	15,210,225	85,077,158
Glenn	3.07%	26,595,762	2,336,229	1,487,639	6,920,919	6,949,917	957,338	12,672,517	57,920,321
Sacramento	0.00%	43,500	0	0	0	0	20,884	9,987	74,371
Solano	0.29%	2,723,878	160,260	139,283	341,516	1,026,599	9,463	1,022,323	5,423,322
Sutter	0.37%	1,644,686	292,792	1,093,443	580,049	748,801	50,885	2,629,789	7,040,445
Tehama	0.67%	5,674,078	244,427	641,015	1,697,174	1,803,933	0	2,474,154	12,534,781
Yolo	0.96%	6,791,224	1,132,617	847,747	1,686,751	2,969,155	555,571	4,112,469	18,095,534
Yuba	0.07%	665,378	82,865	55,791	78,938	16,441	44,187	412,306	1,355,906
NORTH TOTALS	12.66%	98,490,916	11,883,973	7,450,410	27,185,847	30,020,083	7,603,508	55,803,095	238,437,832
SOUTH VALLEY									
Fresno	21.95%	143,454,572	66,200,447	47,230,179	26,064,637	38,993,702	21,348,641	70,319,667	413,611,845
Kern	20.88%	139,937,509	77,024,384	38,744,588	13,709,372	33,986,752	37,496,453	52,466,612	393,365,670
Kings	1.63%	10,005,877	4,582,235	9,237,360	1,000,972	574,677	2,291,927	3,002,592	30,695,640
Madera	10.80%	71,749,498	35,545,951	29,208,544	17,623,218	9,774,597	9,050,804	30,541,729	203,494,341
Merced	10.69%	70,310,721	19,176,350	24,733,775	26,463,126	13,445,502	10,071,548	37,228,589	201,429,611
San Joaquin	4.85%	35,343,722	3,061,175	14,983,962	15,461,694	3,590,472	5,421,807	13,604,981	91,467,813
Stanislaus	13.89%	93,015,920	19,126,109	35,814,639	41,419,924	13,518,051	11,498,738	47,404,917	261,798,298
Tulare	2.61%	19,103,103	7,911,851	5,587,531	1,746,627	3,235,382	5,481,993	6,076,146	49,142,633
SOUTH TOTALS	87.31%	582,920,922	232,628,502	205,540,578	143,489,570	117,119,135	102,661,911	260,645,233	1,645,005,851
ALL OTHERS									
All Others	0.03%	190,587	18,495	143,324	0	45,594	0	75,663	473,663
ALL OTHERS TOTALS	0.03%	190,587	18,495	143,324	0	45,594	0	75,663	473,663
YTD TOTALS	100.00%	681,813,824	244,530,970	213,134,312	170,675,417	147,184,812	110,265,419	316,530,581	1,884,135,335

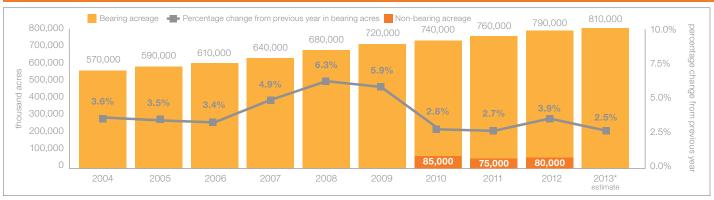
Source: USDA Form FV 193, report of Inedible Content of Almond Receipts.

Top Ten Almond-Producing Varieties 2002/03 vs. 2012/13 tonnage



Source: USDA Incoming Receipts from FV193 certificates reported to Almond Board of California.

Calfornia Almond Acreage crop years 2004–2013



Sources: USDA, NASS/PRO, 2012 California Almond Acreage Report.

*Note: 2013 non-bearing acreage estimate not available at time of publication.

California Almond Crop Estimates vs. Actual Receipts million pounds

Crop Year	Objective Forecast	Handler Receipts	Loss and Exempt	Redetermined Marketable Weight	Pounds Rejects in Receipts
1994/95	640.0	732.9	19.6	713.3	12.8
1995/96	310.0	366.7	14.4	352.3	10.4
1996/97	530.0	507.5	18.2	489.3	13.0
1997/98	680.0	756.5	19.7	736.8	14.3
1998/99	540.0	517.0	24.6	492.4	14.9
1999/00	830.0	829.9	34.4	795.5	9.3
2000/01	640.0	698.4	26.0	672.4	15.7
2001/02	850.0	824.1	29.3	794.8	16.7
2002/03	980.0	1,083.7	20.2	1,063.5	8.2
2003/04	1,000.0	1,032.9	21.8	1,011.1	19.8
2004/05	1,080.0	998.0	25.2	972.8	14.5
2005/06	880.0	911.7	23.0	888.7	16.0
2006/07	1,050.0	1,116.7	28.9	1,087.8	24.0
2007/08	1,330.0	1,383.0	24.7	1,358.3	17.2
2008/09	1,500.0	1,614.6	42.7	1,571.9	13.9
2009/10	1,350.0	1,405.9	26.9	1,379.0	19.6
2010/11	1,650.0	1,628.2	27.9	1,600.3	18.1
2011/12	1,950.0	2,020.4	40.5	1,979.9	16.1
2012/13	2,100.0	1,884.0	35.6	1,848.4	23.1
2013/14*	1,850.0	*	55.5	1,794.5 [†]	*

Source: Almond Board of California. Note: Objective forecast provided by USDA, NASS/PRO. *Not available at time of publication. *Estimate.

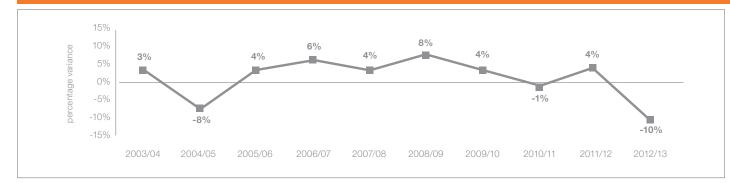




California Almond Crop Estimates vs. Actual Receipts crop years 2003/04–2012/13



California Almond Receipts Variance from Forecast crop years 2003/04–2012/13



Source: Almond Board of California. Note: Objective forecast provided by USDA, NASS/PRO.

California Almond Acreage + Farm Value

			ACREAGE			YIE	ELD	VALUE IN DOLLARS		
Crop Year	Bearing	Non-Bearing	Total	New Plantings	Average Trees/Acre	Bearing Acre Yield (lbs.)	Production* (million lbs.)	Farm Price	Farm Value (\$1,000)	Value per Bearing Acre
2002/03	545,000	65,000	610,000	9,860	101.0	2,000	1,083.7	\$1.11	\$1,200,687	\$2,203
2003/04	550,000	60,000	610,000	14,167	103.0	1,890	1,032.9	\$1.57	\$1,600,144	\$2,909
2004/05	570,000	70,000	640,000	26,420	103.0	1,760	998.0	\$2.21	\$2,189,005	\$3,840
2005/06	590,000	110,000	700,000	34,033	104.0	1,550	911.7	\$2.81	\$2,525,909	\$4,281
2006/07	610,000	145,000	755,000	31,970	105.0	1,840	1,116.7	\$2.06	\$2,258,790	\$3,703
2007/08	640,000	125,000	765,000	14,381	105.0	2,170	1,383.0	\$1.75	\$2,401,875	\$3,753
2008/09	680,000	115,000	795,000	21,678	107.0	2,400	1,614.6	\$1.45	\$2,343,200	\$3,446
2009/10	720,000	90,000	810,000	18,264	108.0	1,960	1,405.9	\$1.65	\$2,293,500	\$3,185
2010/11	740,000	85,000	825,000	13,362	108.0	2,220	1,628.2	\$1.79	\$2,903,380	\$3,923
2011/12	760,000	75,000	835,000	14,960	111.0	2,670	2,020.3	\$1.99	\$4,007,860	\$5,274
2012/13	790,000	80,000	870,000	12,269	112.0	2,390	1,884.0	\$2.58	\$4,816,860	\$6,097
2013/14 [†]	810,000	‡	‡	‡	112.0	2,280	1,850.0	‡	‡	‡

Source: USDA, NASS/PRO. Note: Almond Board of California does not track prices.

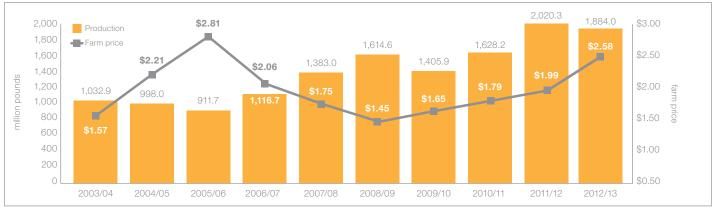
*Production numbers provided by Almond Board of California. †Estimated. ‡Not available at time of publication.



Crop Value + Yield per Bearing Acre crop years 2003/04–2012/13



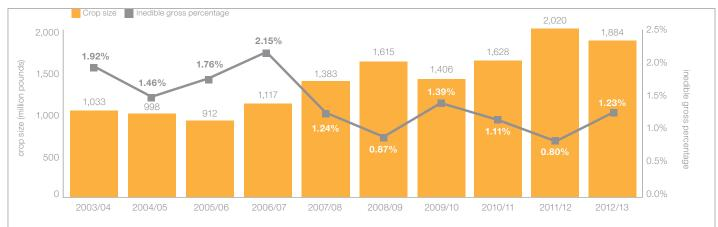
California Almond Production vs. Farm Price* crop years 2003/04–2012/13



Source: USDA, NASS/PRO. Note: Almond Board of California does not track prices.

*Production numbers provided by Almond Board of California.

California Almond Crop-Size History vs. Inedible Percentage crop years 2003/04–2012/13

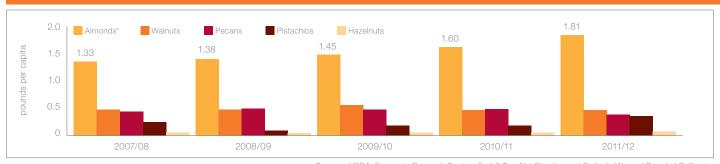


Source: Almond Board of California.





Competing Nuts: Domestic Per Capita Consumption crop years 2007/08–2011/12



Sources: USDA, Economic Research Service, Fruit & Tree Nut Situation and Outlook. *Almond Board of California.

Competing Nuts: U.S. Marketable Production + Imports million pounds (shelled basis)

	ALM	ONDS	WAL	NUTS	HAZE	LNUTS	PEC	ANS	PISTA	CHIOS	OTHEF	R NUTS*
Crop Year	Crop	Imports	Crop	Imports	Crop	Imports	Crop	Imports	Crop	Imports	Crop	Imports
2002/03	1,063.5	1.9	240.5	0.2	15.3	16.4	78.4	41.7	149.5	0.8	26.7	301.7
2003/04	1,011.1	2.8	281.5	0.4	29.5	10.9	117.0	62.7	56.2	1.5	21.2	352.4
2004/05	972.8	5.7	288.4	0.8	27.2	12.8	82.6	81.2	170.5	0.8	18.7	402.4
2005/06	888.7	9.2	288.2	1.1	20.0	12.1	125.3	75.4	139.0	0.9	51.4	334.9
2006/07	1,087.8	8.1	294.6	2.3	36.4	13.5	91.4	57.0	119.0	1.4	27.8	358.8
2007/08	1,358.3	7.1	295.0	9.0	28.6	13.4	180.3	79.9	207.0	0.9	16.4	378.3
2008/09	1,571.9	4.2	395.5	2.0	26.2	10.0	94.3	61.9	135.4	0.9	32.7	360.4
2009/10	1,379.0	5.6	381.5	3.2	37.4	8.0	127.5	80.1	174.8	1.3	19.1	366.4
2010/11	1,600.3	8.1	436.8	0.5	21.3	11.0	140.4	82.8	250.1	0.5	18.2	379.5
2011/12**	1,979.9	15.9	406.2	4.9	30.3	9.7	124.6	74.7	301.7	0.9	22.3	333.1

Source: USDA, Economic Research Service, Fruit & Tree Nut Situation and Outlook. *Other Nuts includes brazil nuts, macadamia nuts, pine nuts, chestnuts, cashews and mixed nuts. **Preliminary.

Note: Marketable production is utilized production minus inedibles and noncommercial use.

2012/13 Competing Nuts data not available at time of publication due to October 2013 United States federal government shutdown.

Research Program Introduction

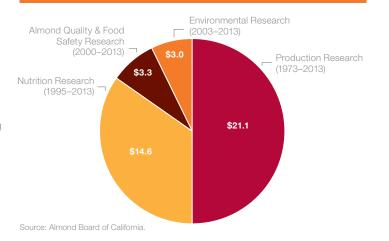
Almond Industry Research Priorities

Over the past 40 years the almond industry's research investment contributed to almonds as a favored crop for production and export. During this time our research funding increased, while public funding has decreased. Meanwhile environmental and food safety regulatory requirements are ever increasing; hence, we must remain innovative as we strive to achieve an environmentally sustainable almond supply. Current research priorities include:

- Water: Water availability and quality for the Central Valley continues to be uncertain. Those who rely on the state and federal water projects are aware of this, but those relying on groundwater will soon be facing similar pressures in many areas. ABC-funded research focuses on how to use available water wiselv.
- **Environment:** The issue of nitrates in groundwater is at the forefront, but other issues loom. The use of crop protection materials, the required introduction of new engine technology, and the reduction of NOx emissions by 80 to 90% in the valley all require ongoing research and adaptation.
- **Pollination and Bee Health:** The primary focus is on healthy hives, which includes honey bee nutrition, effective management of bee pests and diseases, improving honey bee breeding stock and assessing the impact of pesticides used on almonds.
- **Pest Control:** To date, research focused on improving efficiency. maintaining quality, advancing integrated pest management and minimizing environmental impact. Now our efforts must also address shifts in pest populations, emerging pests and invasive species. Changing regulations require more sophisticated, targeted application technology.
- Almond Quality: Expand our present knowledge of the impact humidity and temperature has on almond shelf stability and shift research focus to shelf-life to evaluate raw and roasted almonds in various package conditions.

- **Food Safety:** Ongoing need to better understand the risks of microbial contamination and the most effective controls. This commitment to food safety research and preventive control programs is a cornerstone for the almond industry and will help us to address new federal requirements under the Food Safety Modernization Act.
- **Nutrition and Health:** At a strategic planning session this summer the potential role that regular almond consumption could play in the area of wellness and vitality was identified as a new long-term priority in addition to weight management and cardiometabolic health.

ABC Research Investment 1973–2013 over \$42 million



Production + Environmental Research

Honey Bee Health Stewardship

Recently honey bee health decline has been in the public spotlight. Almonds rely on honey bees for pollination and the California Almond community recognizes the essential role bees play in sustaining the global food supply. Almond Board of California has invested more money in bee research than any other U.S. commodity. This research is being used on an ongoing basis in the improvement of best management practices for both growers and beekeepers.

Recent news articles reference a report from the National Stakeholders Conference on Honey Bee Health held in October 2012. In short, that report separated the issues impacting the overall health of bees into four main categories: (1) nutrition, (2) pesticides, (3) parasites/pathogens and (4) genetics/biology/breeding.

In fact, since 1995 ABC has invested nearly \$1.3 million in honey bee health research in these four areas. During the last several years, the primary focus of this research has been healthy hives, which includes improving honey bee nutrition, effective management of bee pests and diseases, improving honey bee breeding stock and assessing impacts of almond-used pesticides. ABC, in collaboration with Project Apis m., USDA, the University of California, beekeeper organizations and other groups, has supported research and developed best management practices in these categories for growers

and beekeepers alike. A key goal is to ensure almond orchards continue to be, based on research and our efforts, a good, safe place for honey bees to forage—a place that keeps them healthy and where hives increase in size.

Some key areas of support include:

- Improving genetic diversity in honey bees
- Encouraging almond growers to provide blooming plants or "bee pasture" as food sources for honey bees
- Advancing "Integrated Crop Pollination," an approach that integrates honey bees, other managed pollinators like the Blue Orchard Bee, and bee pasture for almond pollination
- Developing tools to control Varroa mites and other bee pests
- Understanding the potential impact of pesticides used in almonds on honey bee development
- Developing in-hive supplemental diets for bees
- Supporting outreach teams that have implemented diagnostic and integrated pest management (IPM) programs for beekeeping operations, resulting in better control of beehive pests with fewer chemicals



Blooming plants provide food for bees after almond bloom and before hives are moved to other locations.



Holding yards for bees prior to almond bloom.

Production + Environmental Research continued

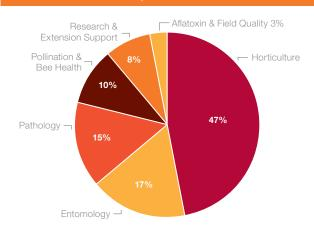
Environmental Excellence

To address the complex environmental regulatory concerns facing almond growers, the Environmental Affairs Program focuses on research and environmental regulatory issues. In response to the concern about nitrates in ground water, we have increased the outreach on improved methods for assessing nitrogen needs in almonds based on five years of research jointly funded by the Production Research and the Environmental Committees and USDA. ABC has initiated projects to better understand how nitrogen fertilizer practices and ground water interact, along with a project to better understand the impact of organic matter sources of nutrients such as composted manures, compost, etc. on soil and water quality. The environmental stewardship of almond growers was highlighted in a tour for regulators in May; and outreach to growers continues via the California Almond Sustainability Program (see pages 40 and 41).

Production Research Key Areas 2012/13

Current production research investigations and support is aimed at increasing production efficiency and grower return, maintaining quality, minimizing environmental impact and ensuring sufficient research and extension capacity from public institutions to meet California Almond needs. Examples include nitrogen use and fertility; developing biorational pesticides; targeted sprayer application; numerous efforts to reduce the need for replant fumigation; developing a "water production function" for more efficient irrigation by assessing yields vs. various levels of water applied; late spring and summer disease control along with fungicide resistance management; weed control; harvest best practices to ensure quality; and pollination/honeybee health studies. A new element in our program is research and extension support, which counters declines in public funding for research. This has two components: (1) providing start-up support for new UC Cooperative Extension faculty to pursue projects important to almonds, and (2) support for a UC almond-pomology farm advisor intern program.

Production Research key areas 2012/13





Grower Gordon Heinrich (back) explains almond growing to a group of government regulators during the Environmental Stewardship Tour.

Almond Quality + Food Safety

Almond Quality:

Major California Almond Varieties Have Similar Nutrient Composition

Almond Board of California funded a multi-harvest and multi-orchard study to better understand how variety, harvest year and growing region impact the natural variability in composition within and among almond varieties. A recently published paper clearly shows the similarity in nutrient profiles for seven major California Almond varieties. These profiles include 20 macronutrients and micronutrients, and represent averages from three harvests. The total fat and dietary fiber contents of all varieties were not significantly different.

Source: Yada S, Huang G, Lapsley K. 2013. "Natural variability in the nutrient composition of California-grown almonds." *J Food Comp Analysis* 30(2):80–85.

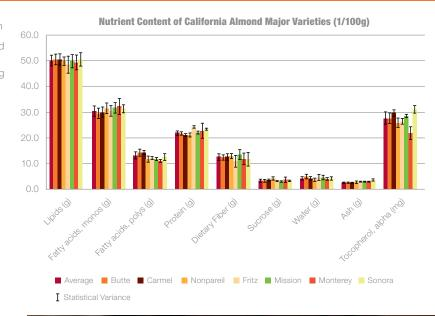
Food Safety:

Biocontrol of Aflatoxin

Results from a multi-year study underway (through the University of California, Davis) may soon yield a new tool for growers to combat aflatoxin development in the orchard. The atoxigenic strain of Aspergillus Flavus, AF36 is in the second year of commercial use in the pistachio industry. When applied to orchards, AF36 displaces the aflatoxin-producing strains, thus reducing the level of aflatoxin in the product. Field trials in almonds, currently underway at the Nickels Soil Lab in Arbuckle, California, show the effectiveness of AF36 in displacing toxigenic strains. Next steps will include commercial orchard field trials, and then scale up for commercial application.

Continued advancements in food safety technology and implementation steps will help us to build a quality reputation among our buyers, food manufacturers and ultimately the consumers around world.

Note: Study courtesy of Mark Doster & Themis Michailides University of California, Davis.





 $_{^{26}}$

Nutrition Research

The research from the UK and U.S. shows that almond snacking may help to keep feeling full, longer.

Over the past year, Almond Board of California outreach programs in the U.S., Canada, Western Europe and Asia have continued to make great strides toward positioning almonds as a delicious, nutritious and essential food, especially at snack time, based on sound science. Health is a key almond message, especially for snack products that leverage being natural, having no cholesterol and providing protein for satiety. In 2013, two research projects were completed that show almond snacking may contribute to satiety, the sensation of feeling full longer. The first study was done in the UK with 32 healthy women who consumed three different doses of almonds (0/control, 28g/1 oz, 42g/1.5 oz) as a mid-morning snack on three occasions, each separated by two weeks, to determine the impact of the different doses on satiety and subsequent calorie intake. The study showed that consuming almonds as a snack 1.5 hours before lunch can have an effect on satiety, and with the 42g/1.5 oz portion, the effect may continue throughout the day.

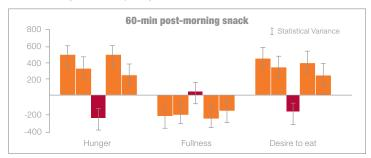
The second study at Purdue University involved 137 adults, 18–60 years, for a four-week randomized, controlled trial and was published in fall 2013. The study focused on the impact of 43g/1.5 oz of almonds consumed daily as a snack on blood glucose levels, measures of hunger and appetite and weight. They separated into four diet intervention groups (with breakfast or lunch, as a morning or afternoon snack) and a control group. Eating almonds as a snack reduced hunger as well as "desire to eat" levels during these acute feeding sessions. In addition to these measurements, it was noted that there was no weight gain over the four weeks of this study. It appears that the participants naturally and spontaneously compensated for the additional daily calories provided by the almonds. Of note, an additional finding was that including 43g of almonds per day significantly improved alpha-tocopherol (vitamin E) and monounsaturated fat (MUFA) intake. This is important since reported intake was below the recommended 15mg/day for all groups at the beginning of the study, but met recommended levels by the end of the study in the almond groups.

Source: Tan, S.-Y., R.D. Mattes. 2013. Appetitive, dietary and health effects of almonds consumed with meals or as snacks. *Eur. J. Clin. Nutr.* 67:1205-1214.

Scientific evidence suggests, but does not prove, that eating 1.5 ounces per day of most nuts, such as almonds, as part of a diet low in saturated fat and cholesterol may reduce the risk of heart disease. A one-ounce handful has 13g of unsaturated fat and only 1g of saturated fat.

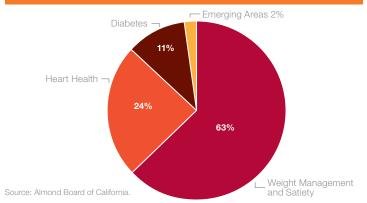
Postprandial Appetite Ratings of almonds

The chart below reflects the changes in hunger, fullness and desire to eat after a morning snack session. (Tan + Mattes, 2013).



Reading the chart from left to right, the red colored bars indicate that study participants were statistically significantly less hungry, felt fuller and had less desire to eat after the morning almond snack than other times that day.

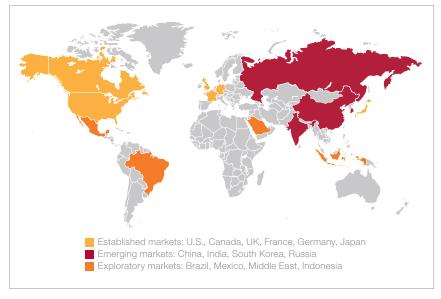
Nutrition Research Key Areas 2012–2013



Global Market Development Overview

Driving demand for California Almonds is one of the main objectives of Almond Board of California. We use consumer research, shipment data and socioeconomic trend analysis to identify market opportunities for demand growth. With abundant opportunities all around the world, one of our most important principles is to provide focus through prioritization to ensure that limited resources are applied to a few select, high potential programs. Then we have to be patient; changing consumer perceptions and purchase behavior can take time, so it's important to stick with the plans to ensure the maximum return on investment.

Part of the strategy is to balance risk and reward by investing in growth opportunities in both established and emerging markets. Over the last several years there has been solid, stable growth in established markets, such as the U.S. and Canada, where consumers continue to show increased awareness and interest in healthy eating options. In emerging markets, such as China and India, despite recent shipment volatility, there has been substantial long-term growth, and there continues to be strong future potential due to a burgeoning middle class with greater disposable income. Our market development plans for each region include elements for market access, consumer marketing and trade stewardship, each outlined in the following pages.





 $\frac{1}{2013}$

Marketing Overview

Around the world, Almond Board of California's marketing programs include a mix of advertising, public relations and social media. However, market research is the foundation of our marketing programs, and we apply a disciplined approach to uncovering insights in each market to identify our key marketing strategies. Additionally, we ensure ongoing research is in place to track and optimize our marketing efforts.

In 2013, we conducted the Global Perceptions Report which was used to monitor almond attitudes, awareness and usage across key global markets. As you can see, almonds were either the top nut, second nut, or third nut mentioned across all key measures. Furthermore, nearly 80% of global respondents believe almonds deliver well on being natural, great tasting and nutritious. The following is a snapshot of key findings from the report.

See a sample of our ongoing consumer social media, advertising and public relations efforts from our established and emerging markets on pages 31–35.



Total Sample (n=5,500)	Top Nut	Second Nut	Almond Rank
Awareness		l	
Top-of-Mind – First Mention	Walnuts	Peanuts	
Positive Story, Almonds – Percentage of Total	Walnuts	Almonds	#2
Almonds as First Mentions in Chocolate	Hazelnuts	Almonds	#2
Almonds as First Mentions in Bakery		Walnuts	#1
Almonds as First Mentions in Snacks	Peanuts	Cashews	
Attitudes			
Almond Liking (% Top 2 Box)	Cashews	Almonds	#2
Almond Nutrition (% Top 2 Box)	Walnuts		#2
Almond Delivery on (% excellent/good)			
Natural	80%	-	_
Great Taste	76%	-	-
Nutritious	76%	-	-
Usage			
Heavy Users	Peanuts	Almonds	#2
Almonds Eaten Most as a Snack	Peanuts	Almonds	#2
Almonds Eaten Most in Other Foods	Almonds	Walnuts	#1
Time of Day for Almond Snacking	Afternoon	-	-
Almond Form for Snacking	Whole Natural	-	-
Source: Global Perceptions Report, 2013.			

Social Media Overview

2013 was a big year for Almond Board of California and social media as we continued to centralize our efforts worldwide while maintaining regional direction over social content and communities. In 2013/14, ABC doesn't plan to slow down as we're launching a new European social media program, we've launched on Instagram in NA (follow CaliforniaAlmonds) and plan to launch on Pinterest, and in South Korea, we'll launch a blog on Naver.com (the country's largest search engine). Below is a snapshot of our social media efforts in 2013.

Danuary 2013: North America launched on Twitter

NA Twitter activity leverages Twitter's "in the now"

mentality as an information source to share the
hottest almond news, recipes and trends. Join
the conversation, #almonds and #crunchon.

Twitter: @almonds



1 July 2013: South Korea launched on

Facebook + Twitter

The region uses both platforms to share new and interesting information, leveraging strategic insights on the benefits of snacking on almonds.

Facebook: facebook.com/almondsKR

Twitter: @almondsKR



1 2013: North America expanded on Facebook

ABC strategically expanded the total number of fans by testing Facebook ads, resulting in growing the fan base by 1,600% and improving engagement rates.

Facebook: facebook.com/californiaalmonds



August 2013: China Market Activity

ABC partnered with a dedicated digital agency to oversee our Weibo, WeChat (美国加州巴旦木) and website presence in the China market. The current focus is on enhancing fan interaction and strategically growing these social communities.

Weibo: http://weibo.com/californiaalmonds



Weibo





WeChat

20131

30

30

Consumer Advertising Overview

Almond Board of California continues to expand its advertising efforts around the world. In 2013, North America launched a new campaign encouraging people to #CrunchOn. China continued to expand the *Young at Heart* campaign to a variety of out-of-home outlets, reaching consumers at key snack times. The UK *Handbag* campaign has been customized for the French market. And India refreshed the existing *Everyday Heroes* campaign to showcase the traditional usage of almonds, but with a modern twist.

Snapshot of Global Consumer Advertising

Region	Media	Creative
North America		CALL STREET
China		
India		
UK		
France		









North America Consumer Advertising 2013 launch









"Crunch On" is the tagline of a new print, TV and online ad campaign in North America that intends to maintain interest among heavy almond consumers and grow consumption among light consumers. It leverages the insight among heavy consumers that almonds have "crunch power"—the satisfying and lively crunch that unleashes the nutrition people need to be their best and help them stay on their "A" games. The new executions portray people embracing a variety of life situations with energy and passion, powered by the crunch of California Almonds.

China Consumer Advertising 2012–present





The China Young at Heart campaign extended their print advertising to banner and video ads displayed in subways, residential/office elevators, taxi cabs and other media, reaching a captive consumer audience at key snack times throughout the day. The Young at Heart campaign demonstrates to consumers the idea of "perpetually feeling good" by showcasing a healthy lifestyle in a fun and youthful way.

India Consumer Advertising 2012–present







The new broadcast commercial from the *Everyday Heroes* campaign launched in December 2013 and highlights a mother providing almonds to her children to help them succeed in whatever they do. Advertorials continue to be used as a tool to feature lesser-known benefits of almonds. The campaign now covers the northern, western and southern regions of India.

UK Consumer Advertising 2012–present







Print and online advertising began running in the UK in 2012 and positions almonds as an on-the-go essential snack. Out-of-home advertising at Waitrose stores also grabbed the attention of consumers in an effort to keep almonds top of mind as they geared up to shop for their groceries.

France Consumer Advertising 2013 launch







The print *Handbag* campaign in France launched in 2013 to position almonds as an on-the-go essential snack. Extending into the online space, an integrated digital campaign will launch on January 1, 2014.

12013

Consumer Public Relations Overview

The Almond Board of California's global consumer public relations programs include an integrated mix of celebrity endorsements, sponsorships, media partnerships and PR. Below are a few key highlights from 2013.

Celebrity Endorsements

In the North America market. TV talk show host and "Skinny Girl" Bethenny Frankel and ESPN's Mike Golic—from Mike and Mike in the Morning—reiterate the many reasons why almonds are a great snack.





In Europe, English TV and radio personality Zoe Ball launched the #SnackHappy challenge and Tracy Anderson helped spread the word about almonds as a snack in France.

BBC's Britain's Favourite Supermarket Foods



Tracy Anderson

Noteworthy Media Coverage

U.S. Spokesperson Chris Powell was featured in the issue of USA Weekend last spring and following the 2012 press release of the almond calorie research, a 10-minute primetime TV almond experiment aired on BBC's Britain's Favourite Supermarket Foods. Further, the India team garnered strong media coverage after hosting media events with local celebrity chefs and nutritionists in four key markets.







Go NUTTY

Consumer Public Relations Overview (continued)

Media Outreach

The EU team distributed a variety of infographics throughout the year as a new way to present groundbreaking research to the media outlets



Sponsorships + Certifications

ABC sponsored a primetime TV hit drama series in Korea, which enabled California Almonds to be integrated into the storyline as a good snack choice for the main characters. One episode was filmed on location in an almond orchard.



Since 2011, the North American program has been leveraging the AHA's consumer-trusted Heart-Check mark in its communication programs. Almond handlers can receive a discount from ABC's certification.



Heart-Check mark

EU infographics

Trade Stewardship Program

Almond Board of California is committed to educating food professionals around the globe about the many benefits of using almonds as an ingredient in new products and menu items. Trade Stewardship leads the way in educating these individuals through their presence at trade shows, seminars and through regular public relations and advertising outreach. These programs, coupled with informational webinars, all support the use of almonds as an ingredient in the key categories of snacking, chocolate and cereal.

Trade Shows

Institute of Food Technologists (IFT)

At IFT, ABC highlights the many reasons almonds are an essential ingredient to the food technology audience through almond demonstrations, sponsored events and hosted scientific sessions.



Russia Trade Seminar

The Russia Trade Seminar, held in Moscow, provided us with an opportunity to share the latest nutrition and technical research with more than 110 in-person participants and more than 150 online participants. Attendees included senior managers, marketing and product development managers, food technologists and trade media.



SIAL 2012

Held in Paris. SIAL is the world's #1 food exhibition, which focuses on major challenges facing food professionals around the globe. ABC's outreach spanned the event, educating participants about the quality, versatility and stability of California Almonds.



Advertising + PR Program

In 2013, the new food professional campaign, Almonds, of Course, launched in both print and online. The creative focuses on highlighting almonds as an essential ingredient in the key categories of snacking, chocolate and cereal and is showcased in trade media in North America, the EU and Asia. PR efforts continued across regions as they regularly reinforce the many benefits of using almonds as an ingredient to trade media.









Trade Stewardship Program (continued)

Global Research

Trade Stewardship is rooted in research and this year, the Global Chocolate Study found that worldwide, almonds were the #1 ingredient selected for inclusion in consumers' ideal chocolate products.

2013 Global Chocolate Study: Create Your Own Chocolate Bar

Respondents were asked to create their ideal chocolate product. Study results are showcased below.

CHOCOLATE TYPE (select at most two)	FILLINGS + FLAVORS	FRUIT PIECES	NUTS	OTHER
Milk 64%	Caramel 30%	Coconut 24%	Almonds 43%	Wafer 19%
Dark 46%	Strawberry 21%	Raisins 24%	Hazelnuts 36%	Biscuit 19%
White 19%	Coffee 19%	Strawberry 24%	Walnuts 32%	Crisp Rice 18%
	Honey 19%	Cherries 21%	Peanuts 29%	Toffee 17%
	Nougat 18%		Cashews 27%	
	Peanut Butter 17%		Pistachios 22%	

Other Trade Stewardship News

The Chinese name for California Almonds changed in late 2012. This change was due to the new Chinese labeling standards initiated by a Chinese industry association. ABC has been working to understand the implications and promote the new Chinese name for California Almonds (美国加州巴旦木) while continuing to promote almonds as a delicious and wholesome snack.

Chinese Name	U.S. Translation	Notes	
美国大杏仁 Meiguo Da Xing Ren	American Big Apricot Kernel	Previous product and business name	
美国加州巴旦木 Meiguo Jiazhou Ba Dan Mu	U.S. California Almonds	Current product name ABC is promoting*	
美国巴旦木 Meiguo Ba Dan Mu	U.S. Almonds	Alternative name (short version)	

^{*}Multiple names are acceptable in the China market. ABC has selected Ba Dan Mu based on the rationale for the name change and consumer research.



Food Ingredients China trade show, 2013



Market Access

The myriad challenges facing the almond industry have become even more complex, given the agricultural regulatory environment growers have to operate under and the evolving legislative landscape in the countries where almonds are shipped. Developing factual information on the implications of these issues has become an essential component of Almond Board of California's efforts, ensuring both industry and key government stakeholders are educated on those issues affecting the economic well-being of California Almond growers.

Initiatives this year include:

- Pre-Export Certification in Europe: Working with USDA, the California Almond industry has requested that aflatoxin analysis and certification issued by USDA-approved labs be accepted in Europe. Once confirmed, California Almonds would be only the third commodity to be recognized under the Pre-Export Certification program, which is anticipated to mean that less than 1% of shipments from California would be controlled at the EU border. It's expected that recognition will be finalized in 2014.
- MRL Harmonization: ABC has provided comments on the importance of various chemical
 tools currently under review by EPA and various countries, stressing the scientific data
 supporting current pesticide tolerances as well as the implications of their elimination.
 Working closely with registrants, ABC is generating data on residues and usage patterns
 for use in risk assessments currently underway in international food standards bodies,
 such as Codex.
- Government Outreach: Building and maintaining strong relationships with key legislators and regulators has enabled ABC to provide fact-based information on how regulatory reforms impact the industry, as well as educating these important stakeholders on almond industry practices. This information has been particularly relevant in responding to FDA's proposed rules under the Food Safety Modernization Act. Regular contact with state and federal legislative staffers has also contributed to the growing recognition of ABC as a resource for California Almond industry practices.

New issues will continue to emerge in 2014 at the state, federal and international levels as the industry confronts greater pressures stemming from land-use priorities, pollinator availability, food safety standards and global trade agreements.



Committee member
Toni Atkins (D-SD) and
Dave Phippen discuss
the use of solar energy.
ABC educational outreach
efforts were undertaken in
conjunction with the tour
organized by the Almond
Hullers & Processors
Association and the
Agriculture Council
of California.

State Assembly Majority Leader and Agriculture

United States capitol. Photo credit: Architect of the Capitol.



Industry Relations

Almond Board of California's Industry Relations (IR) program remains committed to providing growers, handlers and other industry stakeholders with the most recent tools, information, research and resources to assist them with the management of growing and selling California Almonds. Here's a preview of some of the new and continuing programs, aimed at improving the future of the industry.

Almond Leadership Program: Five years after its inception, the Almond Leadership Program is stronger than ever. Young industry leaders with diverse backgrounds come together to gain a well-rounded education and explore the different facets of almond production, marketing and other issues facing the industry.

The Almond Conference: With close to 3,000 attendees and greater representation from all growing regions, research updates and time to interact with industry experts are at the top of the list of priorities when planning this exciting event. The Almond Conference offers industry members a unique opportunity to visit the country's only trade show dedicated to the business of almonds.

Ag in the Classroom: As an extension of California Ag in the Classroom, ABC helps to educate thousands of students each year about the lifecycle and end-use of almonds. ABC's new *An Almond Story* video has the same design as the student workbook, and the two pieces are meant to be used together by grade school teachers and industry members who participate in Ag in the Classroom.

Almond Achievement Award: The Almond Achievement Award is an honor given to one outstanding individual who has proven service and contributions through a long-standing, direct involvement in the California Almond industry. Nominations are accepted every year from August through November and the winner is announced at The Almond Conference's gala dinner.

Radio Announcement: In addition to the regular communication tactics—California Almonds Outlook, The Handle, Western Farm Press—ABC can now be heard every Thursday on your local affiliate radio station for AgNet West's Specialty Crop News. These 60- to 90-second almond updates keep industry members informed of issues of special interest, including The Almond Conference, water issues, pollination, labor management, pest management, marketing and other newsworthy information.



Chairman Bill Harp presents the Almond Achievement Award to 2012 winner, Joe MacIlvaine.

Image from the DVD,
An Almond Story



The Almond




2013 Almond Leadership participants

2013 I

California Almond Sustainability Program

Since 2009, Almond Board of California has been working to document the efforts almond growers make to be good stewards of the environment, ensuring California Almonds remain a nut of choice in markets increasingly aware of the sustainability of products they purchase. To date, more than 95,000 acres of almonds have been assessed by more than 1,000 participants in the California Almond Sustainability Program.

Growers and handlers can take part in telling their own stories to buyers, regulators and consumers by attending workshops or going online to assess their management practices using a workbook of modules designed by peer growers and handlers, university experts and others. Becoming involved in the California Almond Sustainability Program is now easier than ever with the new online system at sustainablealmondgrowing.org. Growers and handlers can now answer simple yes or no questions in each module on their own time and save their work as they go. Additionally, participants are able to update their information year after year in a matter of minutes. Once a grower or handler has completed an assessment, they can generate a report showing their results compared to the rest of the participants to see how their management practices compare.





The CASP logo



Image from the 2012 California Almond Sustainability Program video. View the video in its entirety at almondboard.com/sustainabilityvideo.



Almond growers Dick Braden and Manny Dias work to complete sustainability modules remotely on a tablet.

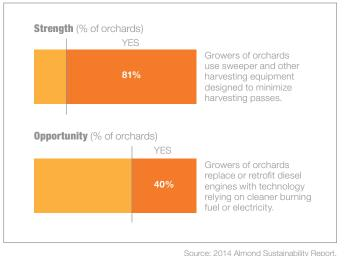
California Almond Sustainability Program (continued)

After four years of almond grower participation in the California Almond Sustainability Program, the first Almond Sustainability Report is being released at The 2013 Almond Conference. The report not only provides a summary of all of the selfassessment data to date, but also analyzes grower practices that impact the environment and grower economics. As almond growers know, there is no single way to grow almonds in California as each orchard location has different resources and issues. The Almond Sustainability Report showcases the many ways California Almond growers are working to be good stewards of the land, as well as some opportunities to become even more efficient with their practices. The report may be used as a marketing tool for buyers looking to purchase sustainably produced goods, regulators searching for an in-depth education on growing California Almonds, and growers who would like to identify sustainable trends in the industry and potentially make some changes in their own operations.

The Almond Definition of Sustainability: Sustainable almond farming utilizes production practices that are economically viable and based upon scientific research, common sense and a respect for the environment, neighbors and employees. The result is a plentiful, healthy and safe food product.

To learn more about the California Almond Sustainability Program and how you can participate, contact Kendall Barton at kbarton@almondboard.com or call 209.343.3245.

2014 Almond Sustainability Report sample of key findings







1150 Ninth Street, Suite 1500 Modesto, CA 95354 USA Almonds com

Document #2013IR0136
© 2013 Almond Board of California
Printed in Modesto, California